




# TOPBiHiKu6

N-type Bifacial TOPCon Technology **490 W ~ 515 W** CS6.1-60TB-490|495|500|505|510|515 (IEC1500 V)



\*Black frame product can be provided upon request.

### **MORE POWER**



Module power up to 515 W Module efficiency up to 22.8 %



Up to 85% Power Bifaciality, more power from the back side



Excellent anti-LeTID & anti-PID performance. Low power degradation, high energy yield



Lower temperature coefficient (Pmax): -0.29%/°C, increases energy yield in hot climate



Lower LCOE & system cost

# **MORE RELIABLE**



Minimizes micro-crack impacts



Heavy snow load up to 5400 Pa, wind load up to 2400 Pa\*



Enhanced Product Warranty on Materials and Workmanship\*



**Linear Power Performance Warranty\*** 

1st year power degradation no more than 1% Subsequent annual power degradation no more than 0.4%

 $\hbox{*According to the applicable Canadian Solar Limited Warranty Statement.}\\$ 

#### **MANAGEMENT SYSTEM CERTIFICATES\***

ISO 9001: 2015 / Quality management system

ISO 14001: 2015 / Standards for environmental management system ISO 45001: 2018 / International standards for occupational health & safety IEC 62941: 2019 / Photovoltaic module manufacturing quality system

#### **PRODUCT CERTIFICATES\***

IEC 61215 / IEC 61730 / CE / MCS / UKCA / CGC UL 61730 / IEC 61701 / IEC 62716 / IEC 60068-2-68 UNI 9177 Reaction to Fire: Class 1 / Take-e-way











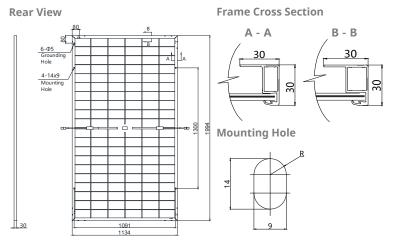


\* The specific certificates applicable to different module types and markets will vary, and therefore not all of the certifications listed herein will simultaneously apply to the products you order or use. Please contact your local Canadian Solar sales representative to confirm the specific certificates available for your Product and applicable in the regions in which the products will be used.

**CSI Solar Co., Ltd.** is committed to providing high quality solar photovoltaic modules, solar energy and battery storage solutions to customers. The company was recognized as the No. 1 module supplier for quality and performance/price ratio in the IHS Module Customer Insight Survey. Over the past 22 years, it has successfully delivered over 110 GW of premium-quality solar modules across the world.

<sup>\*</sup> For detailed information, please refer to the Installation Manual.

### **ENGINEERING DRAWING (mm)**



### **ELECTRICAL DATA | STC\***

		Nominal Max. Power (Pmax)		Opt. Operating Current (Imp)	Open Circuit Voltage (Voc)	Short Circuit Current (Isc)	Module Efficiency
CS6.1-60TB	-490	490 W	36.2 V	13.55 A	42.8 V	14.37 A	21.7%
	5%	515 W	36.2 V	14.23 A	42.8 V	15.09 A	22.8%
Bifacial Gain**	10%	539 W	36.2 V	14.91 A	42.8 V	15.81 A	23.8%
Gain**	20%	588 W	36.2 V	16.26 A	42.8 V	17.24 A	26.0%
CS6.1-60TB	-495	495 W	36.4 V	13.61 A	43.0 V	14.44 A	21.9%
D:6 : 1	5%	520 W	36.4 V	14.29 A	43.0 V	15.16 A	23.0%
Bifacial	10%	545 W	36.4 V	14.97 A	43.0 V	15.88 A	24.1%
Gain**	20%	594 W	36.4 V	16.33 A	43.0 V	17.33 A	26.3%
CS6.1-60TB-500		500 W	36.6 V	13.67 A	43.2 V	14.51 A	22.1%
	5%	525 W	36.6 V	14.35 A	43.2 V	15.24 A	23.2%
Bifacial Gain**	10%	550 W	36.6 V	15.04 A	43.2 V	15.96 A	24.3%
Gaill	20%	600 W	36.6 V	16.40 A	43.2 V	17.41 A	26.5%
CS6.1-60TB	-505	505 W	36.8 V	13.73 A	43.4 V	14.58 A	22.3%
-:-	5%	530 W	36.8 V	14.42 A	43.4 V	15.31 A	23.4%
Bifacial Gain**	10%	556 W	36.8 V	15.10 A	43.4 V	16.04 A	24.6%
Gaill	20%	606 W	36.8 V	16.48 A	43.4 V	17.50 A	26.8%
CS6.1-60TB	-510	510 W	37.0 V	13.79 A	43.6 V	14.65 A	22.6%
D:6 : 1	5%	536 W	37.0 V	14.48 A	43.6 V	15.38 A	23.7%
Bifacial	10%	561 W	37.0 V	15.17 A	43.6 V	16.12 A	24.8%
Gain**	20%	612 W	37.0 V	16.55 A	43.6 V	17.58 A	27.1%
CS6.1-60TB	-515	515 W	37.2 V	13.85 A	43.8 V	14.72 A	22.8%
D:6 : 1	5%	541 W	37.2 V	14.54 A	43.8 V	15.46 A	23.9%
Bifacial Gain**	10%	567 W	37.2 V	15.24 A	43.8 V	16.19 A	25.1%
Galli""	20%	618 W	37.2 V	16.62 A	43.8 V	17.66 A	27.3%
* Under Standar	rd Test	Conditions	(STC) of irradia	nce of 1000 W	/m² spectri	um AM 15 a	and cell

<sup>\*</sup> Under Standard Test Conditions (STC) of irradiance of 1000 W/m², spectrum AM 1.5 and cell temperature of 25°C. Measurement uncertainty: ±3 % (Pmax).

#### **ELECTRICAL DATA**

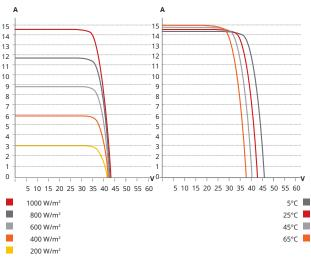
ELECTRICAL DATA	
Operating Temperature	-40°C ~ +85°C
Max. System Voltage	1500 V (IEC/UL)
Module Fire Performance	TYPE 29 (UL 61730)
Module Fire Performance	or CLASS C (IEC61730)
Max. Series Fuse Rating	30 A
Protection Class	Class II
Power Tolerance	0 ~ + 10 W
Power Bifaciality*	80 %

<sup>\*</sup> Power Bifaciality = Pmax<sub>rear</sub> / Pmax<sub>front</sub>, both Pmax<sub>rear</sub> and Pmax<sub>front</sub> are tested under STC, Bifaciality Tolerance: ± 5 %

#### \* The specifications and key features contained in this datasheet may deviate slightly from our actual products due to the on-going innovation and product enhancement. CSI Solar Co., Ltd. reserves the $\,$ right to make necessary adjustment to the information described herein at any time without further notice.

Please be kindly advised that PV modules should be handled and installed by qualified people who have professional skills and please carefully read the safety and installation instructions before using

#### CS6.1-60TB-500 / I-V CURVES



# **ELECTRICAL DATA | NMOT\***

	Nominal	Opt.	Opt.	Open	Short
	Max. Power (Pmax)	Operating Voltage (Vmp)	Operating Current (Imp)	Circuit Voltage (Voc)	Circuit Current (Isc)
CS6.1-60TB-490	371 W	34.2 V	10.83 A	40.5 V	11.59 A
CS6.1-60TB-495	374 W	34.4 V	10.88 A	40.7 V	11.64 A
CS6.1-60TB-500	378 W	34.6 V	10.93 A	40.9 V	11.70 A
CS6.1-60TB-505	382 W	34.8 V	10.98 A	41.1 V	11.76 A
CS6.1-60TB-510	386 W	35.0 V	11.03 A	41.3 V	11.81 A
CS6.1-60TB-515	389 W	35.2 V	11.07 A	41.5 V	11.87 A
* Under Nominal Mo	dule Operatio	ng Temperatur	e (NMOT) irrac	liance of 80	0 W/m²,

Under Nominal Module Operating Temperature (NMOT), irradiance of 800 W/m<sup>2</sup> spectrum AM 1.5, ambient temperature 20°C, wind speed 1 m/s.

### **MECHANICAL DATA**

Specification	Data
Cell Type	TOPCon cells
Cell Arrangement	120 [2 x (10 x 6)]
Dimensions	1994 × 1134 × 30 mm (78.5 × 44.6 × 1.18 in)
Weight	28.4 kg (62.6 lbs)
Front Glass	2.0 mm heat strengthened glass with anti- reflective coating
Back Glass	2.0 mm heat strengthened glass
Frame	Anodized aluminium alloy
J-Box	IP68, 3 bypass diodes
Cable	4.0 mm <sup>2</sup> (IEC), 12 AWG (UL)
Cable Length (Including Connector)	300 mm (11.8 in) (+) / 200 mm (7.9 in) (-) or customized length*
Connector	Tlian: T6 Stäubli: PV-KST4-EVO2/XY, PV-KBT4-EVO2/ XY or PV-KST4-EVO2A/XY, PV-KBT4-EVO2A/ XY
Per Pallet	35 pieces

Per Container (40' HQ) 770 pieces

# **TEMPERATURE CHARACTERISTICS**

Specification	Data
Temperature Coefficient (Pmax)	-0.29 % / °C
Temperature Coefficient (Voc)	-0.25 % / °C
Temperature Coefficient (Isc)	0.05 % / °C
Nominal Module Operating Temperature	41 ± 3°C

# **PARTNER SECTION**


<sup>\*\*</sup> Bifacial Gain: The additional gain from the back side compared to the power of the front side at the standard test condition. It depends on mounting (structure, height, tilt angle etc.) and albedo of the ground.

<sup>\*</sup> For detailed information, please contact your local Canadian Solar sales and technical representatives.